

GO

Single Layer Graphene Oxide


Attribute:

Our GraphenX products are comprised of single layers of graphene oxide. It is a product of oxidation of graphite through a modified Hummers' method. In contrast to commercially available graphene oxide sheets which possess lateral size generally less than 5µm, GraphenX are monolayers of oxidized graphene with outstandingly high lateral size (up to 0.1mm), rendering these products as an excellent candidate for diverse applications such as electronics, composite materials, energy and etc. GraphenX is a polar and functionalized material bearing several types of oxygen groups and is available in polar solvents (Water, NMP, DMF and Ethanol).

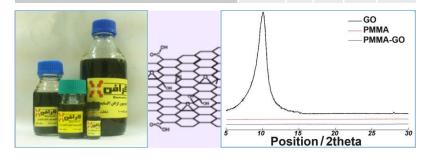
No 30, Maleklu st, Farjam st., Resalat ave, Tehran, Iran
+(98)2177456705 info@graphene.ir www.graphene.ir

Property	
Later size (µm)	5 - 100
Thickness (nm)	0.7 - 1.4
Nitrogen content (XPS)	<0.1%
Carbon to oxygen atomic ratio (XPS)	1.3
Formula (XPS)	C _{2.0} O _{1.54}
Functional groups (XPS, FTIR)	ОН, СООН, С-О-С
Graphene content	Up to 20 mg.ml ⁻¹
Appearance	Yellow brown with anisotropic texture






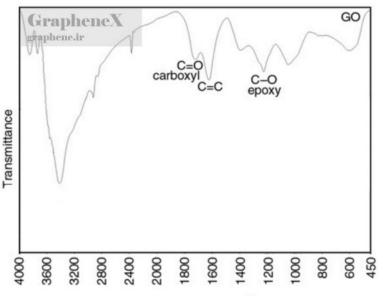
Dispersing Media	Conc	Volume (ml)			
	Conc.	50	100	250	1000
Water	1 g/lit		\checkmark		\checkmark
NMP, DMF, DMSO, DMAc	2 g/lit	✓		\checkmark	
Ethanol, Methanol, Isopropanol	2 g/lit	\checkmark		\checkmark	
Ethylene glycol	2 g/lit	\checkmark		\checkmark	









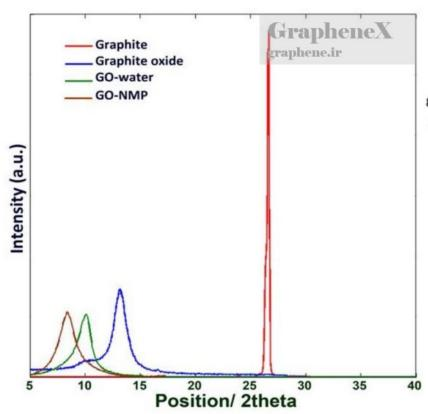


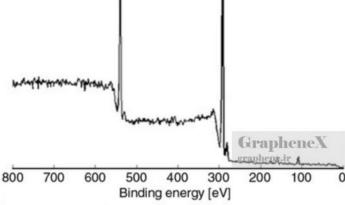
FTIR spectrum of GO showing presence of oxygen groups (carboxyl, epoxy, and hydroxyl) in the chemical structure of graphene oxide

O1s

Wavenumber [cm⁻¹]

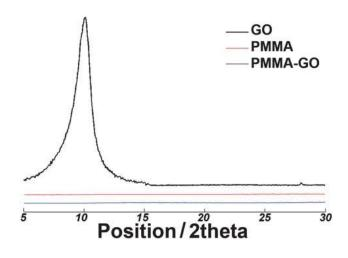
XPS spectrum of GO showing presence of carbon and oxygen in the chemical structure of graphene oxide



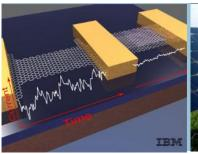


C1s

XRD spectrum
of pure and composite GO

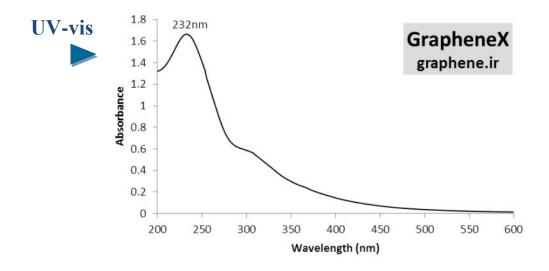



XRD-GO in organic solvents












a) SEM , b)TEM , c) HRTEMd,e) Optical Microscopy

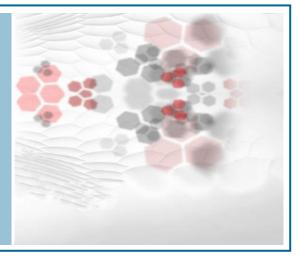
SEM of graphene sheets arrangement in polymeric matrix

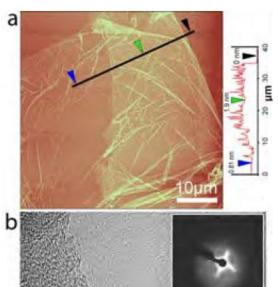






Graphene


Delivering emerging materials with high quality

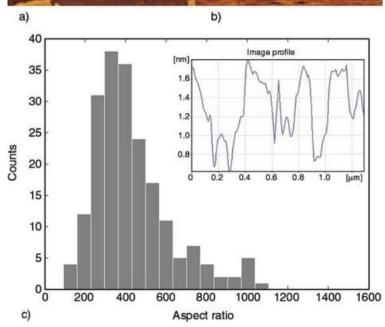






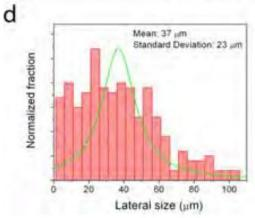






Top: AFM images

Bottom: Aspect ratio distribution





Lateral size distribution with mean = 37 um